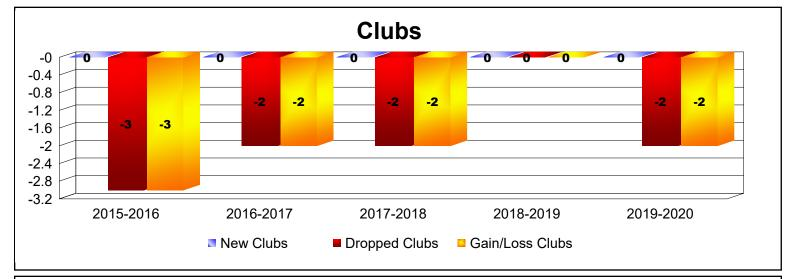
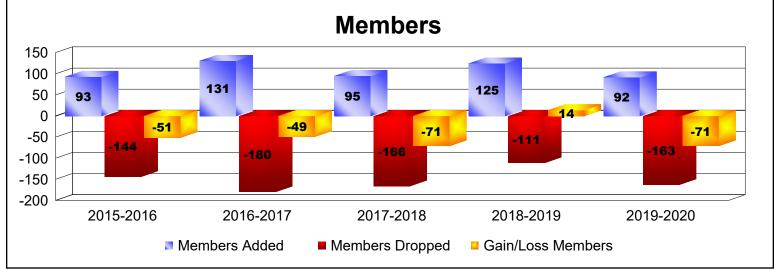
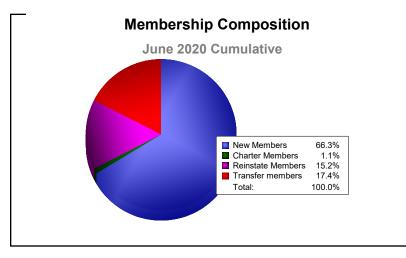
District 29 C

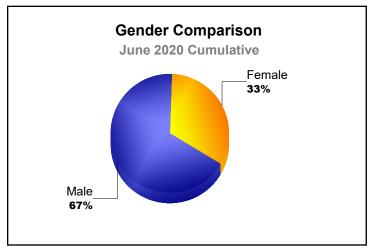
As of June 2020 Cumulative

Year	New Clubs	Dropped Clubs	Gain/ Loss Clubs	New Members	Charter Members	Reinstate Members	Transfer Members	Total Member Added	Total Members Dropped	Gain/ Loss Members
2015-2016	0	-3	-3	86	0	4	3	93	-144	-51
2016-2017	0	-2	-2	124	0	2	5	131	-180	-49
2017-2018	0	-2	-2	84	0	8	3	95	-166	-71
2018-2019	0	0	0	117	0	3	5	125	-111	14
2019-2020	0	-2	-2	61	1	14	16	92	-163	-71
Average	0	-2	-2	94	0	6	6	107	-153	-46









MBR0065 Page 1 of 1 7/7/2020 3:43:18AM